American Journal of Engineering Research (AJER)2016American Journal of Engineering Research (AJER)e-ISSN: 2320-0847 p-ISSN : 2320-0936Volume-5, Issue-11, pp-13-17www.ajer.orgResearch PaperOpen Access

Determining the Factor Settings for Optimal Download Speed at Home

Adnan Miski

ABSTRACT: Internet users at home tend to experience variation in internet speeds due to controllable and uncontrollable factors. A simple experiment was conducted to determine the controllable factors that yields optimal settings for highest internet speed at home. Three main factors were chosen to run a 2k factorial design. The data shows that using wire connection along with google chrome afternoon during the weekdays will result in the highest download speed.

Keywords: 2k factorial design, Analysis of Residual, ANOVA, Blocking, Design of Experiments, Statistical Analysis.

I. INTRODUCTION

People have different opinions about what affect their internet speed at home, so we decided to conduct an experiment to find the optimum factor settings to obtain a fast internet connection. The objective was to find out the minimum time taken to download a ten-megabyte file. The goal was to find the optimum settings to download the file from the nearest server.

A. Identifying the Factors and Response

After consulting a few computer scientists, we managed to determine the following main factors:

- **Connection Type**: Internet users surf the net using two types of connections, 'Wire (Ethernet)' or 'Wireless Connection'.
- **Browser**: Although most internet users use Internet Explorer (Edge), we decided to neglect the famous browser due to its poor performance according to specialists. The top two browsers in the market nowadays are 'Chrome' from Google and 'Firefox' from Mozilla.
- **Time of the Day**: The users may surf or download in the 'Afternoon' or 'Evening'. So the two levels in this factor would be: afternoon from 1:00 P.M-3P.M, and evening from 6P.M 8P.M.

There were two other factors that were constant which were internet Speed and number of computers used. The speed used is 15 Mb/s cable internet provided by AT&T. As for the computer used, a brand new laptop with 2.53 GHz i5, 4 RAM and the same computer is used for all the treatments.

B. Choice of the Design

There are three main factors to be considered in this experiment as described and each factor has two levels, hence, a 2k factorial design (k = number of factors = 3) was chosen. We considered a total of 23 (= 8) runs and one replication.

II. THE EXPERIMENT

A. Hypotheses Statements

The following Hypotheses were formulated for conducting the experiment:

Hypothesis Statement 1

 $H_{\mbox{\scriptsize o}}$. There is no effect of the factor 'Connection Type' on the download time.

 $H_{l}{:}\ There is an effect of the factor 'Connection Type' on the download time.$

The above statement is mathematically expressed as:

Ho: $\mu 1 = \mu 2$

H₁: Any one μ is different

 μ 1 and μ 2 are the mean times taken for downloading a file using Wire and Wireless connection.

Hypothesis Statement 2

Ho: There is no effect of the factor 'Browser' on the download time. H₁: There is an effect of the factor 'Browser' on the download time. The above statement is mathematically expressed as: H₀: $\mu 1 = \mu 2$ H₁: Any one μ is different $\mu 1$ and $\mu 2$ are the mean times taken for downloading a file using Chrome and Firefox.

Hypothesis Statement 3

 H_0 : There is no effect of the factor 'Time of Day' on the download time. H_1 : There is an effect of the factor 'Time of Day' on the download time. The above statement is mathematically expressed as: H_0 : $\mu 1 = \mu 2$ H_0 : Any one μ is different $\mu 1$ and $\mu 2$ are the mean times taken for downloading a file afternoon and evening.

B. Conducting the Experiment

In order to conduct the experiment, the design was developed using Minitab. Three factors, namely, 'Connection Type' with two levels, 'Browser' with two levels, and 'Time of the day' with two levels were put into a general linear model of the DoE module of Minitab. Since there are three factors with two levels and one replication, the data capture form for a total of 8 experimental runs is obtained as shown in Table1. The time taken to download the file was recorded by using a stopwatch. The experiment was conducted in the afternoon at 1.00 P.M-3 P.M and evening from 6:00 P.M-8:00 P.M. After noting down the download time, the browser is reset to delete any cache file that might help speed the download. The randomized Run Order is as shown belowin table 1.

| Tab | le 1: | Ex | perimen | t Data |
|-----|-------|----|---------|--------|
| | | | | |

| Standard Order | RunOrder | Connection | Browser | Time | Response |
|----------------|----------|------------|---------|-----------|----------|
| 5 | 1 | Wire | Chrome | Night | 2.9 |
| 6 | 2 | Wireless | Chrome | Night | 8.2 |
| 2 | 3 | Wireless | Chrome | Afternoon | 7.8 |
| 3 | 4 | Wire | Firefox | Afternoon | 2.5 |
| 7 | 5 | Wire | Firefox | Night | 3.1 |
| 4 | 6 | Wireless | Firefox | Afternoon | 8.2 |
| 8 | 7 | Wireless | Firefox | Night | 8.3 |
| 1 | 8 | Wire | Chrome | Afternoon | 2.1 |

III. STATISTICAL ANALYSIS

As shown from the Normal plot of effects, only main factor 'Connection Type' is significant. Interaction effect is almost negligible and there is no three-factor or higher order interaction effects. Therefore, we feel confident to say that only factor 'Connection Type' is important in this experiment. Furthermore, observation of the main effects plots of the three factors indicates that largest effect is for the factor 'Wire (Ethernet). The ANOVA table for the selected 23 factorial experiment is shown in table 2.

A. Main Effects and Interaction Plots

Factor 'Connection Type', has a much higher effect than the other factor as shown in figure 1. The interaction between the factors is plotted, there were no interactions found among the three factors as shown in figure 2.

B. Analysis of Variance (ANOVA)

The insignificant terms were taken out of the model and the ANOVA table was obtained from Minitab package. From the table 2, the P-values of the effects of the factors "Connection Type" is less than 0.001 and "Browser" and "Time of Day' are 0.102 and 0.022 respectively. This proved that 'Connection Type' has a significant effect since the P-value < 0.05. On the other hand, the other two factors have P-values \geq 0.05 which shows that they are insignificant. Furthermore, the P-value of the model can also be found. Hence, we reject the null hypothesis and conclude that there is at least one factor that is affecting the download speed.




Figure 1: Main Effect

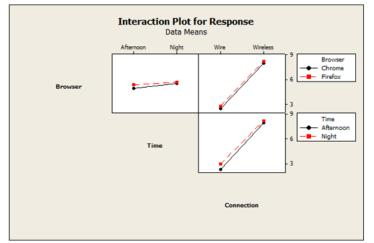
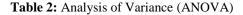


Figure 2: Interactions



| General Linear Model: | | | | | | |
|--|--------------------|--------------------------------|--|--|--|--|
| Factor | Type | Levels Values | | | | |
| Browser | fixed | 2 Chrome, Firefox | | | | |
| Time | fixed | 2 Afternoon, Night | | | | |
| Connection | fixed | 2 Wire, Wireless | | | | |
| Analysis of Variance for Response, using Adjusted SS for Tests | | | | | | |
| Source | DF Seq SS | Adj SS Adj MS F P | | | | |
| Browser | 1 0.151 | 0.151 0.151 4.48 0.102 | | | | |
| Time | 1 0.451 | 0.451 0.451 <u>13.37 0.022</u> | | | | |
| Connection | 1 59,951 | 59.951 59.951 1776.33 0.000 | | | | |
| Error | 4 0.135 | 0.135 0.034 | | | | |
| Total | 7 60.689 | <u>t</u> | | | | |
| | | | | | | |
| R-Sq = 99.7 | 8% R- <u>Sg</u> (a | g(adj) = 99.61% | | | | |

C. Analysis of the Normal Graph:

The normal graph was plotted and analyzed for finding out the significant factors. After analyzing the normal graph, the data appears to be normal.



www.ajer.org

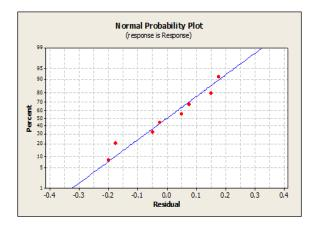


Figure 3: Normal Probability Plot

D. Analysis of Residual

The Residuals vs. Fits graph is plotted and we wouldn't say that the graph was very ideal but since our experiment was a 23 factorial experiment with one replicates and we had only a total of only eight readings, the graph was just satisfactory.

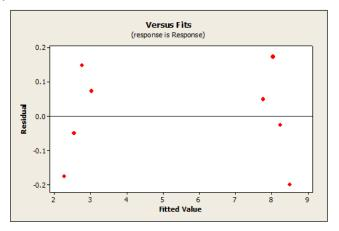


Figure 4: Residual vs Fits

E. Blocking

In order to find the effect of the other two factors, we blocked the connection type because of its overwhelming effect. After blocking, the main effects were easier to read as shown in figure 5. There were no interactions between the two factors.

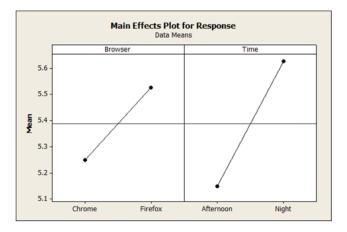


Figure 5: Main Effects after Blocking

CONCLUSIONS AND RECOMMENDATIONS IV.

The factor that significantly affects the download speed is 'Connection Type'. The download speed is also affected by the time of the day. The browser has an effect on the download speed. After analyzing the collected data and summarizing the conclusion, we recommend the following suggestions to improve the internet speed. Recommendations can be summarized as follows:

- The user need to use Wire (Ethernet) Connection. •
- The user should need to use Google Chrome.
- The user should download afternoon during weekdays to experience a high speed internet connection at home.

REFERENCES

- [1]. Jiju Antony (2003). Design of Experiments for Engineers and Scientists. Butterworth and Heinemann. Burlington.
- [2]. [3]. Montgomery, Douglas C. (2006). Design and Analysis of Experiments 6th Edition John Wiley & Sons, Inc. New York.
- Navidi William (2006). Statistics for Engineers and Scientists. 2nd Edition. McGraw Hill. New York.
- Mackisack Margaret (1994). What Is the Use of Experiments Conducted by Statistics Students? Journal of Statistics Education V.2, [4]. No.1 Queensland University of Technology
- [5]. Subramony, S.H. (1989). Electrophysiological findings in crutch palsy. Electromyogr. clin. Neurophysiol., 29(5), 281-285.
- [6]. Shortell, D., Kucer, J., Neeley, W.L., & LeBlanc, M. (2001). The design of a compliant composite crutch. Journal of

2016